# Blythe Elementary School

290 Church St, Blythe, GA 30805

(706)592-4090

Grades: K-5

Enrollment: 246 students

Note: For information on educator qualifications and other federal reporting requirements, click here. Discipline data are available in the K-12 Student Discipline Dashboard.

### **Performance Snapshot**

- Blythe Elementary School's overall performance is higher than 16% of schools in the state and is higher than its district.
- Its students' academic growth is higher than 4% of schools in the state and lower than its district.
- 44.4% of its 3rd grade students are reading at or above the grade level target.

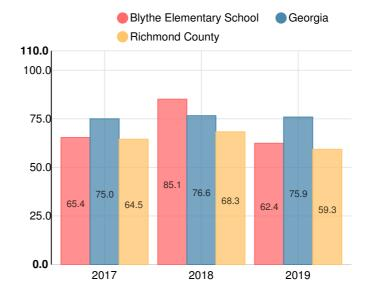
# School Wide

D62.4

Year	Blythe Elementary School
2019	D
2018	В
2017	D
2016	С
2015	D

Grade conversion		
Α	90 - 100	
В	80 - 89.9	
С	70 - 79.9	
D	60 - 69.9	
F	0 - 59.9	

### **CCRPI Single Score**





### Blythe Elementary School

### School Performance Report

**Student Mobility Rate** 

23.3%

## **School Climate Star Rating**



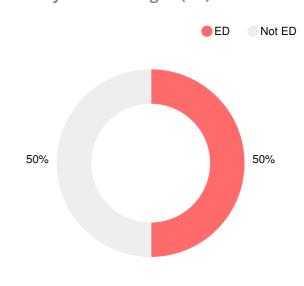
### **Per Pupil Expenditures**



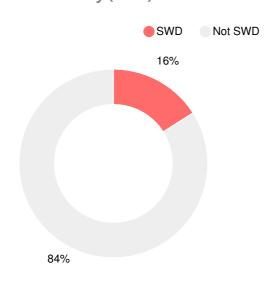
# Race/Ethnicity

# Asian/Pacific Islander Black Multi-racial White 34%

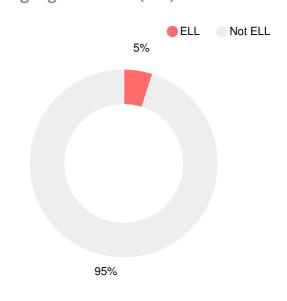
## **Economically Disadvantaged (ED)**



### Students with Disability (SWD)



### **English Language Learners (ELL)**





# Elementary

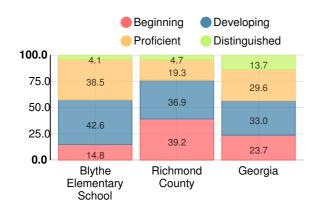
### **CCRPI Score**

### **Blythe Elementary School**

Indicator	2019
Content Mastery	62.8
Progress	62.7
Closing Gaps	38.9
Readiness	78.7
CCRPI Score	62.4

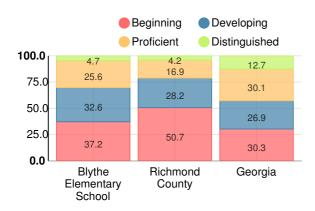
## **English**

Percent of students scoring in each performance level on 2019 Georgia Milestones for elementary grades



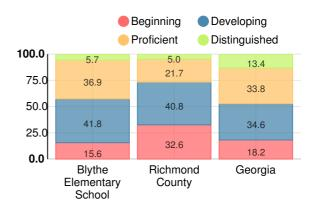
### Science

Percent of students scoring in each performance level on 2019 Georgia Milestones for elementary grades



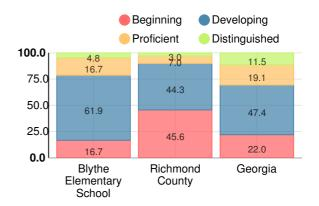
### **Mathematics**

Percent of students scoring in each performance level on 2019 Georgia Milestones for elementary grades



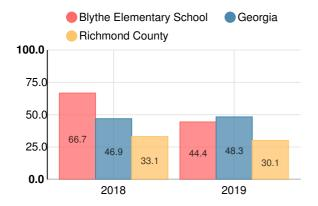
### **Social Studies**

Percent of students scoring in each performance level on 2019 Georgia Milestones for elementary grades



# Reading at or above the Grade Level Target (3rd Grade)

Percent of students in grade 3 achieving Lexile measure equal to or greater than  $670\,$ 



# Reading at or above the Grade Level Target (5th Grade)

Percent of students in grade 5 achieving Lexile measure equal to or greater than  $920\,$ 

